



Securafix[®]



ASSA ABLOY, the global leader in door opening solutions

Keeler Hardware

Contents

telephone +61 2 8966 5966 www.keelerhardware.com.au

General information	1
3670 Securafix Series	3
1800 Series Square End Mortice Latch Furniture with Securafix	4
2800 Series Round End Mortice Latch Furniture with Securafix	5
Ordering Procedure	6

Securafix®

Keeler Hardware

Lockwood Catalogue

telephone +61 2 8966 5966 www.keelerhardware.com.au



Concealed Fixing System Securafix® concealed fixing system provides easier installation and better security. Securafix® has been designed to secure the furniture positively to the door using a concealed fixing method that increases security. This is combined with a mechanism that can be positively locked to prevent the furniture from loosening, even when used continuously. Securafix® is the ideal choice for high usage areas, where wear and tear can be a problem.

The innovative design means screws do not need to be cut to size. Plates and screws will not be damaged by drill slips during installation. The safety clutch prevents screw threads from being stripped and over tightened.

Designed for optimum function as well as form, this Australian designed, Australian made system not only looks attractive, but is tamper resistant. With no visible fixing, Securafix[®] can add a luxury finish to any room.



Improved installation



No damage to furniture



Keeler Hardware

telephone +61 2 8966 5966 www.keelerhardware.com.au



Securafix®

Keeler Hardware

Lockwood Catalogue

telephone +61 2 8966 5966 www.keelerhardware.com.au

🙆 FIRE RATED

D3 DURABILITY

(F)

(F

S3 HIGH SECURITY

3670 Securafix Series

Application

Where added security is required a wide range of security cylinder mortice locks are available. Suitable for heavy duty use in industrial and commercial buildings, institutions, clubs, schools, hospitals, hotels and similar buildings.

Features & Specifications

Patent Pending

All 3670 Series cylinder mortice locks are built from top quality materials, with the easy action and solid feel of the world's finest locks, offering a unique fixing method which allows for concealed fixing on both sides of the door.

Case & Cover Plates

High purity zinc alloy material cases and stainless steel cover plates. Brass plates provided for plated finishes.

Backset

60 mm standard backset.

Latchbolts

Latchbolts are 15 mm, stainless steel. Deadlatching is achieved by an auxiliary stainless steel latchbolt. This auxiliary bolt retracts when the main latchbolt is withdrawn when the door is closed.

Deadbolts

Deadbolts are 19 mm, stainless steel.

Springs

High-grade spring steel material, corrosion protected.

Cylinder Retaining Pin

Hard-drawn spring steel wire, corrosion protected.

Door Thickness

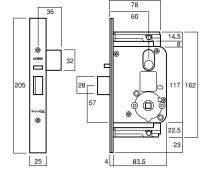
32 to 44 mm. Locksets to suit thicker doors are available on application.

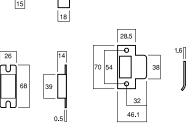
Security Rating

Standard 3670 Series Cylinder Mortice Locks conform with Level S2 (Physical Security) Australian Lock Standard (AS-4145.2-1993). Conformance with Level S3 (Physical Security) is available upon request.

Durability Rating

All 3670 Series Cylinder Mortice Locks conform with level D3 (Durability) Australian Lock Standard (AS-4145.2-1993).





Fire-rated

The Lockwood 3670 Series Cylinder Mortice Locks have been successfully fire tested on fire door assemblies up to 4 hours (depending on type of door) in accordance with the requirements of Australian Standard AS1905.1:2005 Part 1: Fire-resistant doorsets.

Keying

Special Keying

Can be keyed alike, master keyed, grand master keyed, maison keyed or construction keyed in Lockwood security keying systems.

Standard Finishes

Chrome Plate	СР
Satin Chrome	SC
Polished Brass	PB

Electric Lock

Available in an electric lock version. 60 mm standard backset.



Securafix®

Keeler Hardware

telephone +61 2 8966 5966 www.keelerhardware.com.au

1800 Series Square End Mortice Latch Furniture with Securafix

Description

For a smart look choose this rectangular plate with bevelled edges and corners and concealed fixing on both the outside and inside plate.

Application

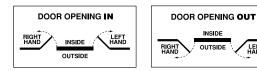
Lockwood 3670 Series Mortice Latches.

Features & Specifications

Handing

All plates and levers are handed and are ordered as half sets. (Refer to Ordering Procedure.)

Handing Chart



Dimensions

166 x 48 x 12mm

Fixing

Lockwood plates are designed to fit back to back which are tightened from the front of the mortice lock by a hex key.

Door Thickness

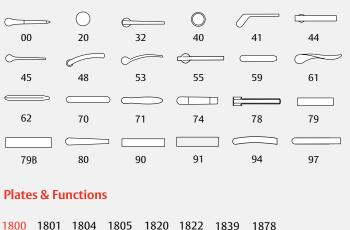
Standard plates suit door thickness between 32 and 44 mm. Refer to ordering procedure for information regarding plates for use on thicker doors.

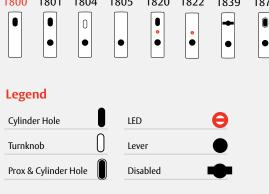
Standard Finishes

Chrome Plate	CP
Polished Brass	PB
Satin Chrome	SC



Levers and Knob to Suit





Securafix[®]

Keeler Hardware

Lockwood Catalogue

telephone +61 2 8966 5966 www.keelerhardware.com.au

2800 Series Round End Mortice Latch **Furniture with Securafix**

Description

A beautifully curved brass plate with bevelled edges and corners and concealed fixing on both the outside and inside plate.

Application

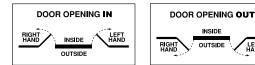
Lockwood 3670 Series Mortice Latches.

Features & Specifications

Handing

All plates and levers are handed and are ordered as half sets. (Refer to Ordering Procedure.)

Handing Chart



Dimensions

166 x 48 x 12mm

Fixing

Lockwood plates are designed to fit back to back which are tightened from the front of the mortice lock by a hex key.

Door Thickness

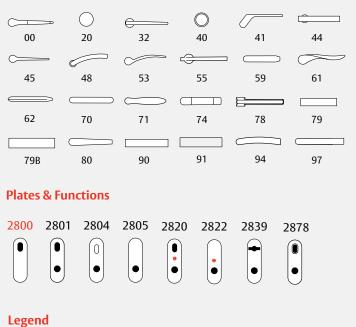
Standard plates suit door thickness between 32 and 44 mm. Refer to ordering procedure for information regarding plates for use on thicker doors.

Standard Finishes

Chrome Plate	СР
Polished Brass	PB
Satin Chrome	SC



Levers and Knob to Suit



Securafix[®]

Keeler Hardware

telephone +61 2 8966 5966 www.keelerhardware.com.au

3670 Securafix Series Ordering Procedure

Sample Part Number 3672XTRSC is made up of several sections. Choose your product by selecting an option from each section.

For example:

Backset	Functions	Sub Functions	Handing	Finish
3	672	XT	R	SC
Backset		Sub Functions	Handing	
60mm	3	e.g. X= Outside T=Inside Locking Cylinder W cam W	Right Left	R
Functions		Latching Cylinder X cam X		L
Vestibule Lock	672	Locking Cylinder Z cam Z	Finish	
Combination Lock	k 674	Locking Cylinder M cam M	Chrome Plate	СР
		Turn button Adaptor T	Satin Chrome	SC
		No Sub Function -	Polished Brass	PB

00

Mortice Latch Furniture with Securafix

Plate	Function	Securafix	Lever/ Knob
18	01	SF	/ 00
urafix		Lever/Knol	b
00 Series Square	End Plates 18	00	
00 Series Round I	End Plates 28	20	
		32	
unction		40	
Cylinder & Lever	01	41*	
Turnknob & Lever	04	44	
ever Only	05	45	
ylinder, Lever & L	ED 20	48*	
ever & LED	22	53*	
isabled Turn & Le	ever 39	55	
ox, Cylinder & Le	ever 78	59	
		61*	
Securafix		62	
ecurafix	SF	70	
		71	
		74	
		78	
		79	
		79B	
		80	
		90	
		91	

Handing	Finish
L	SC

Handing	
Left Hand	L
Right Hand	R
Finish	
Chrome Plate	СР
Satin Chrome	SC
Polished Brass	PB

Door Thickness	

Door Thickness	
32-45mm	no suffix
45-55mm	55
55-65mm	65
65-75mm	75
Note: Applies to Right Handed plates only.	

1300 LOCK UP (1300 562 587) lockweb.com.au

94* 97

* Denotes handed levers