Keeler Hardware

telephone +61 2 8966 5966 www.keelerhardware.com.au

Floor Closers

Ð

ASSA ABLOY

3



ASSA ABLOY, the global leader in door opening solutions

Contents

Keeler Hardware

telephone +61 2 8966 5966 www.keelerhardware.com.au

7750 Series Floor Closer	1 - 3
8800 Series Floor Closer	5 - 6
Pivot Door Sets	7



telephone +61 2 8966 5966 www.keelerhardware.com.au

7750 Series Floor Closer

The Lockwood 7750 Series Floor Closer range has been specifically designed to meet most situations where pivoted single or double action doors up to 300kg require positive and consistent operation.

Innovative design enables flexibility over a wide range of applications.

Designed and manufactured to world class standards ensures the highest possible quality, efficient and reliable performance.

Multi functional designs offer the specifier, stockist or the installer outstanding versatility and low inventory levels.

Features & Specifications

Power Adjustable

• All models are power adjustable sizes 3 to 6 which allows adjustment at installation to suit most site conditions. Closing force ranges from 24 Nm to 60 Nm

Suitable for doors

- Up to 1400mm in width (refer to selection chart)
- Up to 2500mm in height Minimum door thickness 40mm

Door Weight

Up to 300kg

Door Controls (175° opening in both directions)

- Two independent adjustment valves provide full hydraulic control
- Closing from approx. 175° to 15°
- Latching from approx. 15° to 0°

Hold open

• 90° and 105°

Non Hold Open (Fire Rated)

• Comes with non-adjustable mechanical backcheck at approx 70°

🙆 FIRE RATED

The Lockwood 7750 Series Floor Closer has successfully been fire tested on fire door assemblies in accordance with Australian Standard AS 1905.1 - 2005: Fire-resistant doorsets.

Built in Pressure Relief Valve

To protect against abuse



Adjustment within Cement Box

• Large range of adjustment to suit most site conditions (see limiting dimensions on page 3)

Body

Cast iron

Cement Box

Hot zinc plated steel

Interchangeable Spindle

 A large range of spindles are available from +5 to +30mm to meet door heights above thresholds or uneven floor conditions

Cover Plate Finishes

Satin Stainless Steel (Standard)	SSS
Polished Stainless Steel	

(Order cover plate separately) PSS

Polished Brass

(Order cover plate separately) PB



Keeler Hardware

telephone +61 2 8966 5966 www.keelerhardware.com.au

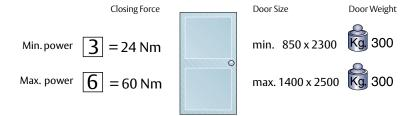
7750 Series Floor Closer

Power and Closing Speed

Turn 17 mm hex force adjuster clockwise to increase power. Turn anti-clockwise to decrease power. Starting from the minimum power, with 10 complete turns maximum power is reached.

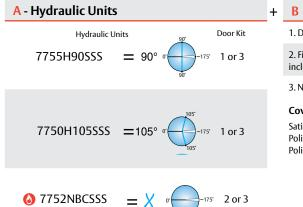
Thermostatic valves 1 and 2 control independently the general closing speed from 175° to 15° and the final closing from 15° to 0° (constant, damping or latching). Starting from valve closed, maximum speed is reached with three full turns anti-clockwise.

Recommended Door Size



Part Numbers

*For a complete Door Kit order from **A** - **Hydraulic Units** + **B** = **Door Kits**.



B - Door Kits	
1. Door kit includes top pivot and bottom strap	7750-579
2. Fire Rated door kit includes top pivot and bottom strap	7750-584
3. Non handed Offset Arm Kit for single acting doors	7750-30SIL
Cover Plate Finishes	
Satin Stainless Steel (Standard)	SSS
Polished Stainless Steel (Order cover plate separately)	PSS
Polished Brass (Order cover plate separately)	РВ

 \square

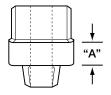
15

0

15°

·175

Extended Spindle Range



	Standard Inset	+5mm	+10mm	+15mm	+20mm	+25mm	+30mm
Part number	SP7750-60	SP7750-60-5	SP7750-60-10	SP7750-60-15	SP7750-60-20	SP7750-60-25	SP7750-60-30

1300 LOCK UP (1300 562 587)

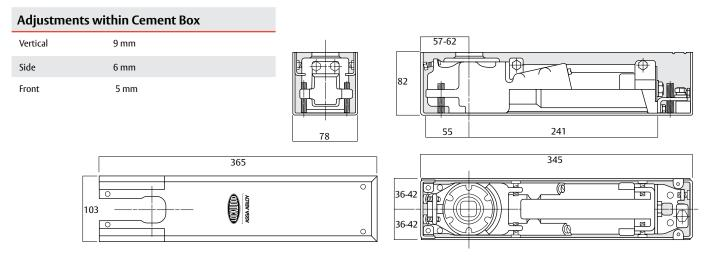
lockweb.com.au



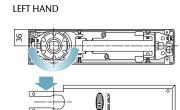
telephone +61 2 8966 5966 www.keelerhardware.com.au

7750 Series Floor Closer

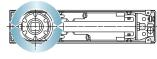
Limiting Dimensions



Universal Mounting



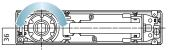
DOUBLE ACTION





10

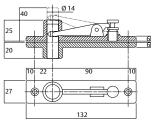
RIGHT HAND





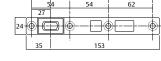
Spare Parts

SP7750-20



Double acting top pivot

7750-30SIL

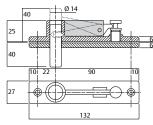


SP7750-10

21

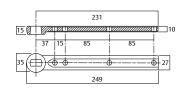
Reversible bottom arm in steel for double action doors.





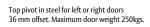
Double acting top pivot

SP7750-15 🙆 FIRE RATED



Bottom arm in steel for double action doors.





Keeler Hardware

11

telephone +61 2 8966 5966 www.keelerhardware.com.au



telephone +61 2 8966 5966 www.keelerhardware.com.au

8800 Series Floor Closer

The Lockwood 8800 Series Floor Closers are designed to provide door control on manually operated double action doors in a wide range of commercial applications. The mounting kit provided with the Lockwood 8800 Series will suit glass, timber and aluminium frame door construction as standard.

Features:

- 2, 3 and 4 Power
- Non Hold Open
- 90° & 105° Hold Open
- Adjustable Pivot Inserts
- Pivot Door Sets
- Lockwood Guaranteed

Features & Specifications:

Door Width Up to 1150mm (refer to selection procedure)

Door Weight Up to 120kg as standard

Door Thickness Minimum for timber 32 mm

Door Control

Two independent adjustment valves provide full hydraulic control from 130° to 15° of closing and 15° to 0° of latching.

Door Frame Type Timber/aluminium/steel

Non Hold Open & Hold Open Versions

Available in both Non Hold Open & Hold Open versions Mechanical Hold Open 90° and 105° in separate units.

Door Adjustment

The Lockwood 8800 is positionally adjustable for a height of 4mm, a width of 10mm, a length of 9mm.

Cover Plate Finishes

Stainless Steel	SSS			
Gold	GLD			
Polished Stainless Steel	PSS			
Other finishes on application				



Additional Features:

Interchangeable extended pivot inserts ranging from +5 to +35mm. This range will accommodate applications such as threshold, carpeted floors or situations where additional clearance between the door & floor are required (see page 6).

Universal off set pivot sets for flush closing single action door applications (SP844-30).

Pivot Door Sets:

Suitable for door applications where a free swing pivot door is required. Consists of retractable top pivot set with heavy duty bottom pivot and strap. Suitable for aluminium, glass and timber doors (see page 7).

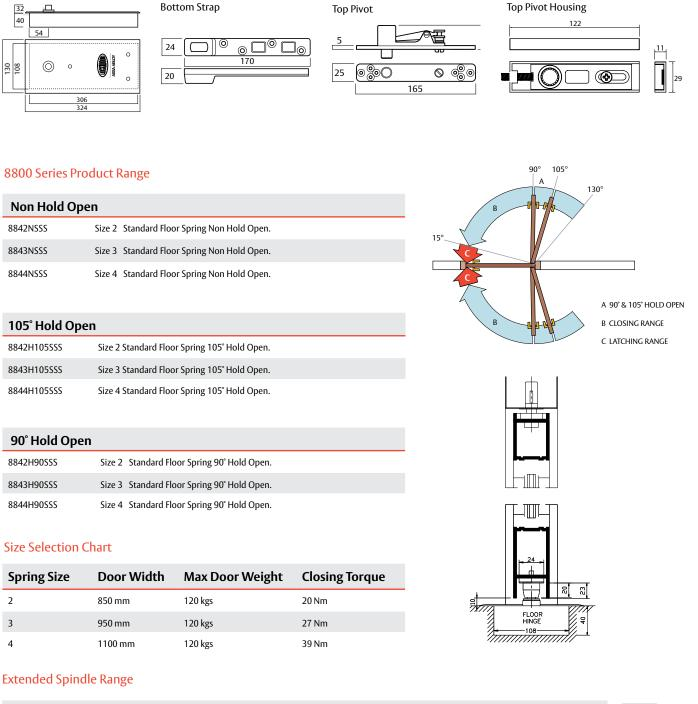


Keeler Hardware

telephone +61 2 8966 5966 www.keelerhardware.com.au

8800 Series Floor Closer

Limiting Dimensions



	Standard Inset	+5mm	+10mm	+15mm	+20mm	+25mm	+30mm	
Part number	SP884-60	SP884-60-5	SP884-60-10	SP884-60-15	SP884-60-20	SP884-60-25	SP884-60-30	
3° Left Hand Offs	et							
Part number	SP884 60LH	SP884-60-5LH	SP884-60-10LH	SP884-60-15LH	SP884-60-20LH	SP884-60-25LH	SP884-60-30LH	
3° Right Hand Of	fset							
Part number	SP884-60RH	SP884-60-5RH	SP884-60-10RH	SP884-60-15RH	SP884-60-20RH	SP884-60-25RH	SP884-60-30RH	



telephone +61 2 8966 5966 www.keelerhardware.com.au

Pivot Door Sets

Suitable for door applications where a free swing pivot door is required. Consists of retractable top pivot set with heavy duty bottom pivot and strap. Suitable for Aluminium, Timber and Glass Doors.

Pivot Door Set Product Range

Part Number	Description
985-300	Aluminium or Timber Door Pivot Kit
985-350	Glass Door Pivot Kit
985-400	Heavy Door Pivot Kit

Aluminium or Timber Door Pivot Kit Glass Door Pivot Kit



